⊘TDK Inductors(Coils)

VLF504010MT-100M-CA

Applications	€	Automotive Grade
Feature	Wire Wound	Wire Wound
	Shield	Magnetic Shield
	Ferrite Core	Ferrite Core
	AEC-Q200	AEC-Q200
Series	VLF-M Series / VLF504010MT-CA Type	
Status	PROD	



Size	
Length(L)	5.00mm +/-0.30mm
Width(W)	4.00mm +/-0.30mm
Thickness(T)	1.00mm Max.
Recommended Land Pattern (A)	1.30mm Nom.
Recommended Land Pattern (B)	1.60mm Nom.
Recommended Land Pattern (C)	2.20mm Nom.

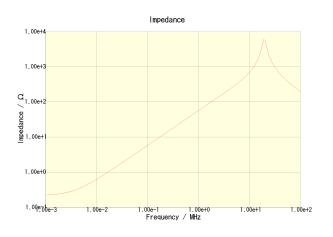
Electrical Characteristics				
Inductance	10uH +/-20% at 1MHz			
Rated Current (L Change) [Typ.]	1A (30% Down)			
Rated Current (L Change) [Max.]	900mA (30% Down)			
Rated Current (Temperature Rise) [Typ.]	1.21A (40degC Rise)			
DC Resistance [Nom.]	210mΩ			
DC Resistance [Max.]	250mΩ			

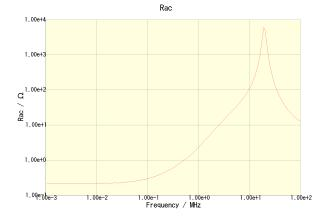
Other	
Operating Temp. Range (Including Self-Temp. Rise)	-40 to 105degC
Soldering Method	Reflow
AEC Q200	Yes
Packing	Blister (Plastic)Taping [180mm Reel]
Package Quantity	1000Pcs Min.
Weight	0.073g

•This PDF document was created based on the data listed on the TDK Corporation website. •All specifications are subject to change without notice. **⊗TDK** Inductors(Coils)

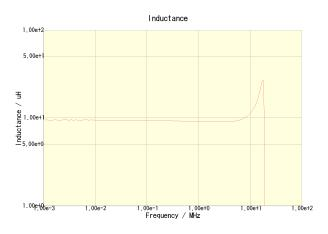
VLF504010MT-100M-CA

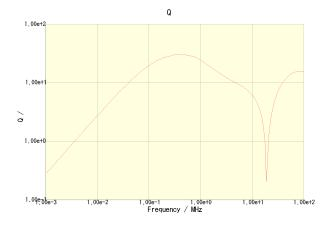
Characteristic Graphs (This is reference data, and does not guarantee the product's characteristics.)





VLF504010MT-100M-CA





VLF504010MT-100M-CA

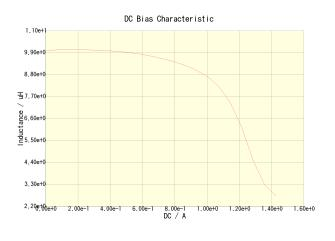
VLF504010MT-100M-CA



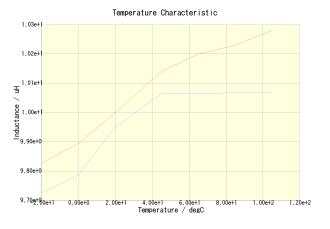
•This PDF document was created based on the data listed on the TDK Corporation website. •All specifications are subject to change without notice. **⊗TDK** Inductors(Coils)

VLF504010MT-100M-CA

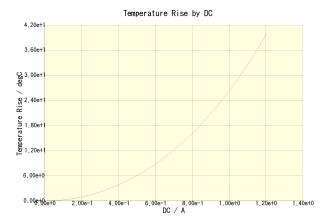
Characteristic Graphs (This is reference data, and does not guarantee the product's characteristics.)



VLF504010MT-100M-CA(Amb. Temp. = 20degc)



VLF504010MT-100M-CA(DC = 0A) VLF504010MT-100M-CA(DC = 0.45A)



VLF504010MT-100M-CA(Amb. Temp. = 20degc)

This PDF document was created based on the data listed on the TDK Corporation website.All specifications are subject to change without notice.